

Year in Review

Communications



Communications Team

Heather Lenard

DIRECTOR
OF COMMUNICATION

Lauren Hitchcock

WEB COMMUNICATIONS SPECIALIST

Mary Klepzig

COMMUNICATIONS SPECIALIST

***STARTS JULY 6TH




District Channels & Platforms





















AUTOMATED

CALLS













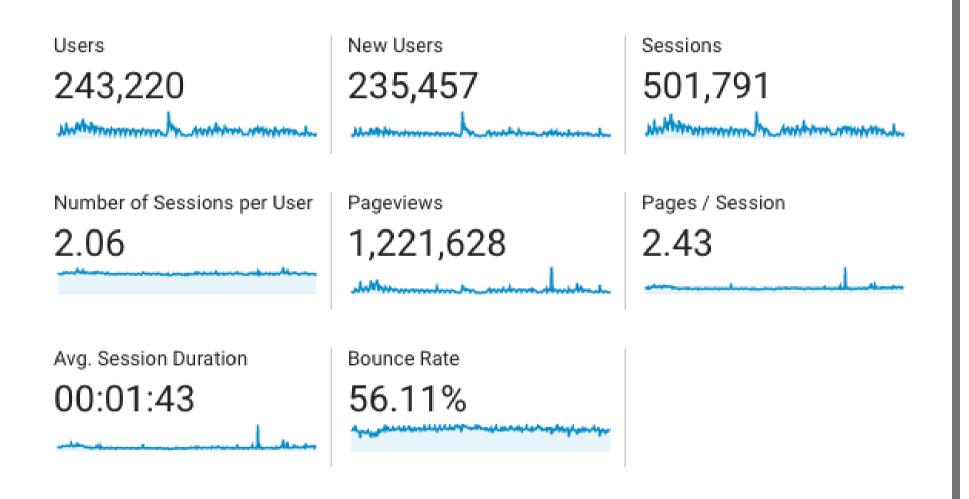




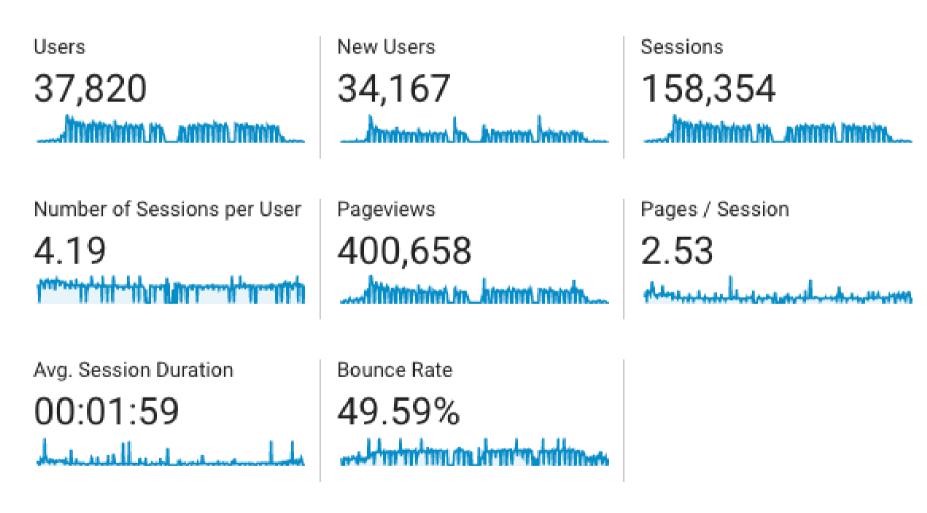


WEBSITE ANALYTICS- July 1, 2021 - June 20, 2022

External Users



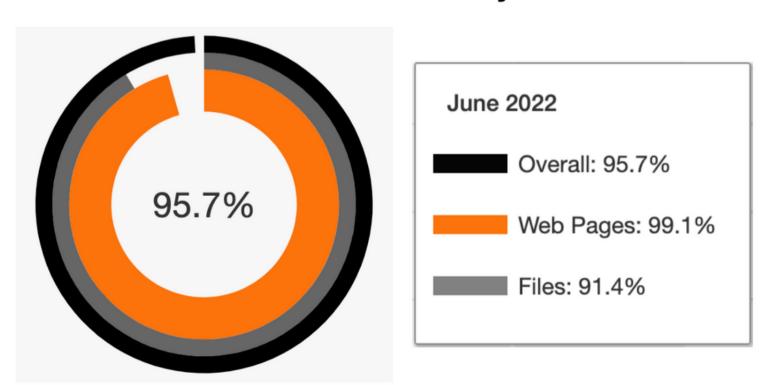
Internal Users



Oxford School District is committed to ensuring the accessibility of our digital content to people with disabilities.

Digital accessibility means that we maintain our websites and web applications without barriers to people with disabilities, so that people with disabilities can navigate, understand, perceive and interact with the Web. The disabilities that are addressed by web accessibility include physical, visual, auditory, speech, cognitive and neurological disabilities.

OSD's Current Overall Accessibility Score






We added Blackboard Ally to our web platforms this year. It automatically generates alternative formats for our website content and any embedded or linked files to give users added flexibility and choice. Added features such a beeline reader (color gradient), audio, electronic braille, and translation.

Audience Technology

1.	mobile	156,462 (56.88%)
2.	desktop	114,927 (41.78%)
3.	tablet	3,709 (1.35%)



Apple iPhone 84%



Safari Browser 61%

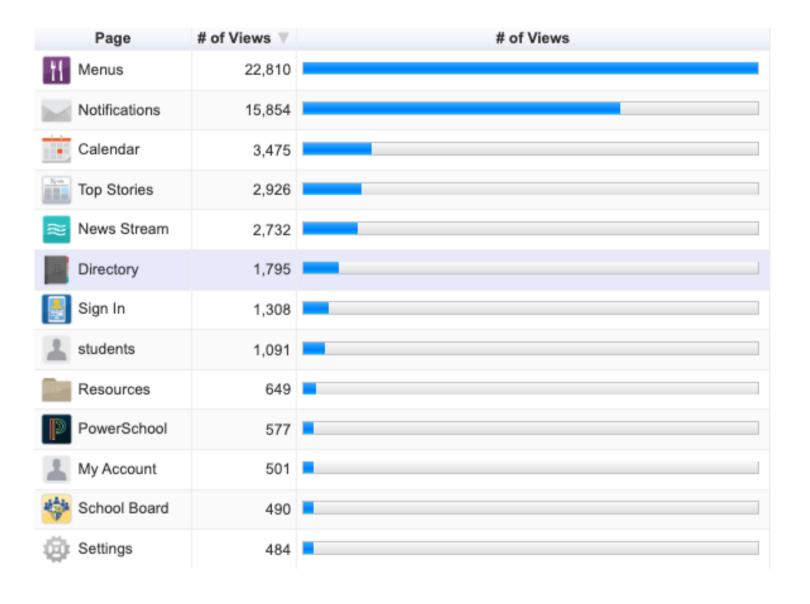


Google Chrome 28%

Top 10 landing pages

Page Title ?		Pageviews ② ↓	Unique Pageviews	
		1,622,286 % of Total: 100.00% (1,622,286)	1,331,017 % of Total: 100.00% (1,331,017)	
1.	Oxford School District / Home	238,729 (14.72%)	197,075 (14.81%)	
2.	Oxford High School / Home	81,762 (5.04%)	67,550 (5.08%)	
3.	Directory / Directory	50,244 (3.10%)	33,294 (2.50%)	
4.	Oxford Middle School / Home	43,295 (2.67%)	35,727 (2.68%)	
5.	Employment / Overview	38,606 (2.38%)	33,421 (2.51%)	
6.	Child Nutrition Program / Lunch Menus	34,766 (2.14%)	31,637 (2.38%)	
7.	Child Nutrition / OIS Menus	33,729 (2.08%)	30,474 (2.29%)	
8.	Child Nutrition / DDES Menus	33,547 (2.07%)	29,319 (2.20%)	
9.	Child Nutrition / CES Menus	28,511 (1.76%)	25,420 (1.91%)	
10.	Della Davidson Elementary School / Home	26,400 (1.63%)	21,837 (1.64%)	

OSD Mobile App



Total - Downloads	417
Total - Updates	553
Apple - Downloads	333
Apple - Updates	304
Google - Downloads	84
Google - Updates	249



District-Level Messaging

Message Type	Messages	Contacts
Media Releases	67	6,091
OSD News to Stakeholders	498	649,135
Board Meeting Notices	26	219, 363





No School on Monday, October 11th

All OSD campuses and offices will be closed on Monday, October 11th. We will resume a regular schedule on Tuesday, October 12th.



Reminder! Parent Satisfaction Survey

Our partners at Huron/Studer Education are providing an opportunity for you to provide feedback anonymously. Please take a few minutes to complete the ParentiFamily Satisfaction Survey at this link: Survey Link

The survey is scheduled to close on 10/18/21.




Empower Training Videos (PreK-6th)

If you missed the September training sessions for the Empower platform, you can watch the video sessions with the links below:

Pre-K & Kindergarten video

1st-6th grade video





JULY 1, 2021 - JUNE 21, 2022

COVID Contact Tracing Messaging

Bramlett Elementary School				
Message Type Messages Contacts				
COVID-19	74	672		
Total 74 67				

Central Elementary School				
Message Type Messages Contacts				
COVID-19	89	457		
Total 89 457				

Della Davidson Elementary				
Message Type Messages Contacts				
COVID-19	110	983		
Total 110 983				

Oxford Intermediate School			
Message Type	Messages	Contacts	
COVID-19	37	484	
Total	37	484	

Oxford Middle School				
Message Type Messages Contacts				
COVID-19	29	337		
Total	29	337		

Oxford High School			
Message Type Messages Contacts			
COVID-19	17	47	
Total 17 47			



Facebook- OSD
Organic Reach 590,178 ↑ 47.6 %

Paid Reach 16,017 Likes 19,073 Followers 21,001



Instagram-OSD Followers 2,950



Twitter-OSD Followers 4,143

Top two posts of the year:



219,879 reach




69,323 reach



Bramlett Elementary School

Organic Reach 1,053,949 Likes 12,063 Followers 12,648

Top posts of the year:



27,168 reach



24,618 reach



Central Elementary School



*ADDED FOR THE UPCOMING SCHOOL YEAR

Top two posts of the year:



20,819 reach



10,604 reach




Della Davidson Elementary School

Organic Reach 159,196 248 %
Likes 2,346
Follows 2,576



Top two posts of the year:



22,066 reach



15,633 reach



Oxford Intermediate School

Organic Reach 42,387 Likes 1,856 Follows 2039



Oxford Intermediate School Followers 354

Top two posts of the year:



3,532 reach



3,499 reach



Oxford Middle School

Organic Reach 88,890 **53.5%**Likes 2,451
Follows 2,701



Oxford Middle School

Followers 1,126

Top two posts of the year:



7,806 reach



6,991 reach

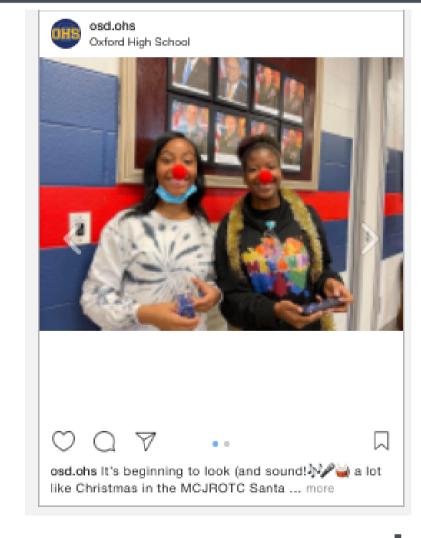


Oxford High School
Organic Reach 266,676 125.2%
Likes 8,646
Follows 9,490



Oxford High School Followers 2,250

Top two posts of the year:



65,907 reach



59,743 reach

MEDIA COVERAGE

Print Media

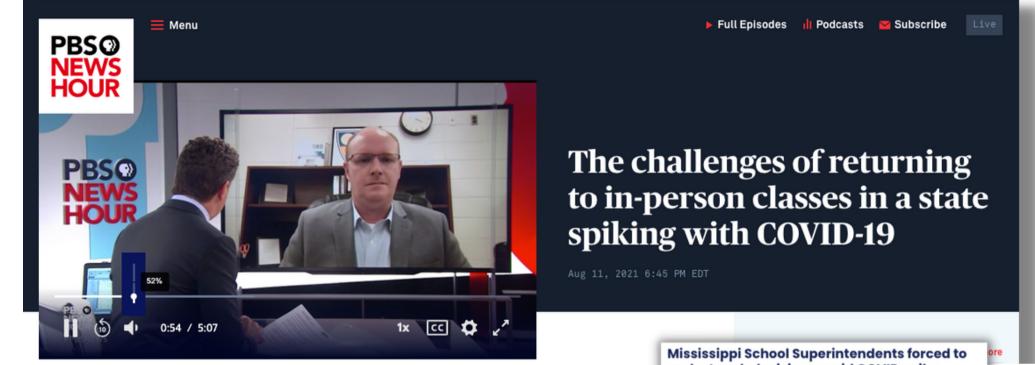
- Oxford Eagle
 - 77 general news stories
 - 67 athletics stories
- HottyToddy.com 54 stories

Radio

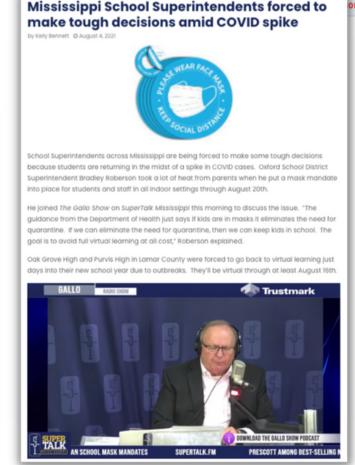
- PSA/interviews: 10+ hrs air time
 - The Gallo Show
 - Gary Darby Show
 - PreK Registration PSAs
 - Covid PSAs
 - Holiday PSAs

Paid Advertising

- Livability Magazine
- PreK RegistrationChild Find







New Branding







